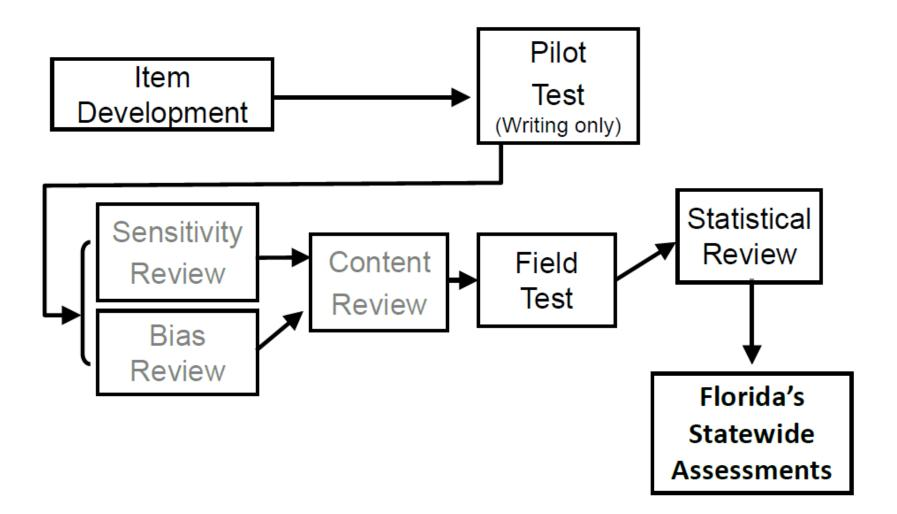
Test Development Process: Ensuring Alignment to Florida's Academic Content Standards



One Year of Florida Assessment Committee Participants 2017–2018

Bias – 31 Members


- Mathematics
- ELA Reading/Writing
- Social Studies
- Science

ELA Reading and Writing – 102 Members

- Alignment Study
- Passage and Item Content Review
- Rubric Validation
- Writing Rangefinder

Science – 35 Members

- Expert Review
- Item Content Review



Assessments

Community Sensitivity – 28 Members

- Mathematics
- ELA Reading
- Social Studies
- Science

Mathematics – 76 Members

- Alignment Study
- Item Content Review
- Rubric Validation

Social Studies – 21 Members

- Expert Item Content Review
- Item Content Review

293 participants, 24 weeks of meetings, and 47 different committees

One Year of Florida Assessment Committee Participants 2017–2018

Ethnicity

- Asian:
- African American: 24%

0%

8%


2%

31%

13%

18%

- Caucasian: 66%
- Hispanic:
- Other:



Gender

• Female:	74%
• Male:	22%

County Type

•	Rural:	10%
•	Urban:	90%

County Size

 Small: 	5%
• Medium:	43%
 Large: 	20%
• Jumbo:	32%

Region

- Panhandle:
- East Central: 20% 18%
- Northeast:
- South:
- West Central:

293 participants, 12 weeks of meetings, and 47 different committees